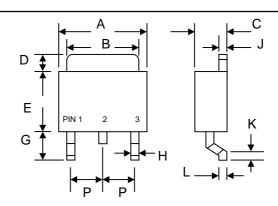


ED502S - ED506S

5.0A DPAK SURFACE MOUNT SUPER FAST RECTIFIER

Features

- Glass Passivated Die Construction
- Ideally Suited for Automatic Assembly
- Low Profile Package
- High Surge Current Capability
- Low Power Loss, High Efficiency
- Super-Fast Recovery Time
- Plastic Case Material has UL Flammability Classification Rating 94V-O



Mechanical Data

Case: Molded Plastic

 Terminals: Plated Leads Solderable per MIL-STD-750, Method 2026

Polarity: Cathode Band

Weight: 0.4 grams (approx.)

Mounting Position: Any

Marking: Type Number

Standard Packaging: 16mm Tape (EIA-481)



D PAK/TO-252AA					
Dim	Min	Min Max			
Α	6.4 6.8				
В	5.0	5.4			
С	2.35	2.75			
D		1.60			
Е	5.3	5.7			
G	2.3	2.7			
Н	0.4	0.8			
J	0.4	0.6			
K	0.3	0.7			
L	0.50 Typical				
Р		2.3			
All Dimensions in mm					

Maximum Ratings and Electrical Characteristics @TA=25°C unless otherwise specified

Single Phase, half wave, 60Hz, resistive or inductive load. For capacitive load, derate current by 20%.

Characteristic	Symbol	ED502S	ED503S	ED504S	ED506S	Unit
Peak Repetitive Reverse Voltage Working Peak Reverse Voltage DC Blocking Voltage	VRRM VRWM VR	200	300	400	600	V
RMS Reverse Voltage	VR(RMS)	140	210	280	420	٧
Average Rectified Output Current @T _L = 75°C	lo		5	.0		Α
Non-Repetitive Peak Forward Surge Current 8.3ms Single half sine-wave superimposed on rated load (JEDEC Method)	IFSM	75			А	
Forward Voltage (Note 1) @I _F = 5.0A	VFM	0.95	1.	25	1.7	V
	IRM	5.0 200			μA	
Typical Thermal Resistance Junction to Ambient	$R_{ heta}$ JA	71			K/W	
Reverse Recovery Time (Note 2)	trr	35			nS	
Operating and Storage Temperature Range	Тj, Тsтg	-50 to +150			°C	

Note: 1. Mounted on P.C. Board with 14mm² (0.13mm thick) copper pad.

2. Measured with $I_F = 0.5A$, $I_R = 1.0A$, $I_{rr} = 0.25A$.

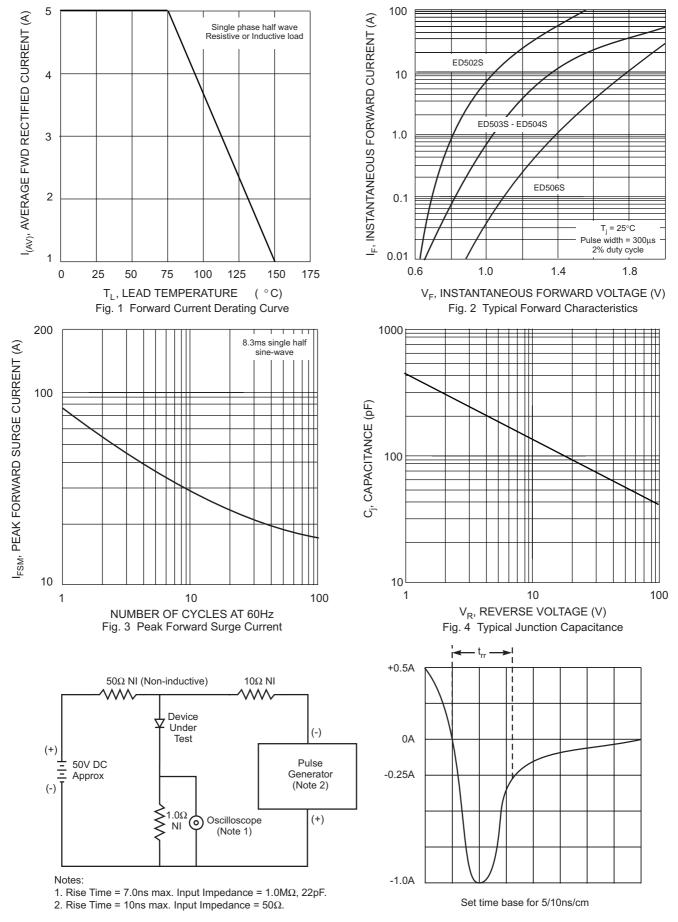


Fig. 5 Reverse Recovery Time Characteristic and Test Circuit

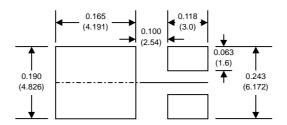
ORDERING INFORMATION

Product No.◆	Package Type	Shipping Quantity
ED502S-T3	DPAK	2500/Tape & Reel
ED503S-T3	DPAK	2500/Tape & Reel
ED504S-T3	DPAK	2500/Tape & Reel
ED506S-T3	DPAK	2500/Tape & Reel

^{*}T3 suffix refers to a 13" reel.

Shipping quantity given is for minimum packing quantity only. For minimum order quantity, please consult the Sales Department.

RECOMMENDED FOOTPRINT



inches(mm)

Won-Top Electronics Co., Ltd (WTE) has checked all information carefully and believes it to be correct and accurate. However, WTE cannot assume any responsibility for inaccuracies. Furthermore, this information does not give the purchaser of semiconductor devices any license under patent rights to manufacturer. WTE reserves the right to change any or all information herein without further notice.

WARNING: DO NOT USE IN LIFE SUPPORT EQUIPMENT. WTE power semiconductor products are not authorized for use as critical components in life support devices or systems without the express written approval.

Won-Top Electronics Co., Ltd.

No. 44 Yu Kang North 3rd Road, Chine Chen Dist., Kaohsiung, Taiwan

Phone: 886-7-822-5408 or 886-7-822-5410

Fax: 886-7-822-5417 Email: sales@wontop.com

Internet: http://www.wontop.com

We power your everyday.

This datasheet has been download from:

www.datasheetcatalog.com

Datasheets for electronics components.