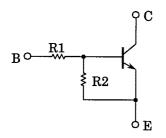
TOSHIBA Transistor Silicon NPN Epitaxial Type (PCT Process)

RN1107F,RN1108F,RN1109F

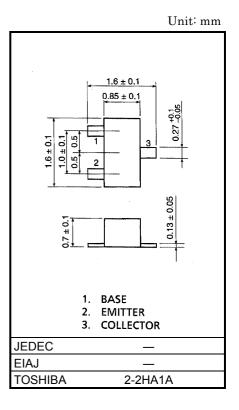
Switching, Inverter Circuit, Interface Circuit And Driver Circuit Applications

- With built-in bias resistors.
- Simplify circuit design
- Reduce a quantity of parts and manufacturing process
- Complementary to RN2107F~2109F

Equivalent Circuit and Bias Resistor Values



Type No.	R1 (kΩ)	R2 (kΩ)
RN1107F	10	47
RN1108F	22	47
RN1109F	47	22



Maximum Ratings (Ta = 25°C)

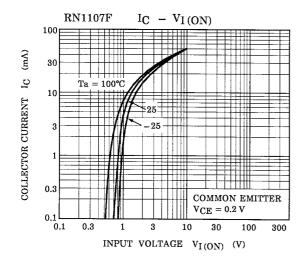
Characterist	Symbol	Rating	Unit		
Collector-base voltage	RN1107F~1109F	V _{CBO} 50		V	
Collector-emitter voltage	RN1107F~1109F	N1107F~1109F V _{CEO}		V	
	RN1107F		6		
Emitter-base voltage	RN1108F	V_{EBO}	7	V	
	RN1109F		15		
Collector current	RN1107F~1109F	I _c	100	mA	
Collector power dissipation	RN1107F~1109F	Pc	100	mW	
Junction temperature	RN1107F~1109F	Tj	150	°C	
Storage temperature range	RN1107F~1109F	T _{stg}	-55~150	°C	

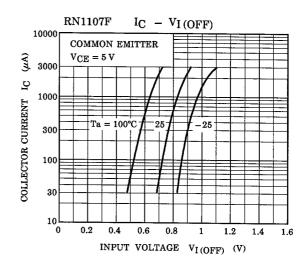


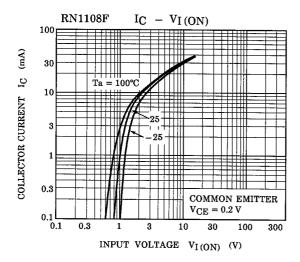
Electrical Characteristics (Ta = 25°C)

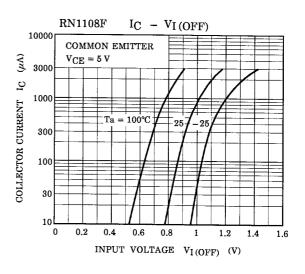
Character	ristic	Symbol	Test Circuit	Test Condition	Min	Тур.	Max	Unit
Collector cut-off current	RN1107F~1109F	I _{CBO}	_	$V_{CB} = 50V, I_{E} = 0$	_	_	100	nA
		I _{CEO}	_	V _{CE} = 50V, I _B = 0	_	_	500	nA
	RN1107F		_	V _{EB} = 6V, I _C = 0	0.081	_	0.15	
Emitter cut-off current	RN1108F	I _{EBO}	_	V _{EB} = 7V, I _C = 0	0.078	_	0.145	mA
	RN1109F		_	V _{EB} = 15V, I _C = 0	0.167	_	0.311	
	RN1107F		_		80	_	_	
DC current gain	RN1108F	h _{FE}	_	V _{CE} = 5V, I _C = 10mA	80	_	_	_
	RN1109F		_		70	_	_	
Collector-emitter saturation voltage	RN1107F~1109F	V _{CE} (sat)	_	I _C = 5mA, I _B = 0.25mA	_	0.1	0.3	V
	RN1107F		_		0.7	_	1.8	
Input voltage (ON)	RN1108F	V _{I (ON)}	_	$V_{CE} = 0.2V, I_{C} = 5mA$	1.0	_	2.6	٧
	RN1109F		_		2.2	_	5.8	
	RN1107F		_		0.5	_	1.0	
Input voltage (OFF)	RN1108F	V _{I (OFF)}	_	V _{CE} = 5V, I _C = 0.1mA	0.6	_	1.16	V
	RN1109F		_		1.5	_	2.6	
Translation frequency	RN1107F~1109F	f _T	_	V _{CE} =10V, I _C = 5mA	_	250	_	MHz
Collector output capacitance	RN1107F~1109F	C _{ob}	_	V _{CB} = 10V, I _E = 0, f = 1MHz	_	3	6	pF
	RN1107F		_		7	10	13	
Input Resistor	RN1108F	R1	_	_	15.4	22	28.6	kΩ
	RN1109F		_		32.9	47	61.1	
	RN1107F		_		0.191	0.213	0.232	
Resistor Ratio	RN1108F	R1/R2	_	_	0.421	0.468	0.515	_
	RN1109F		_		1.92	2.14	2.35	

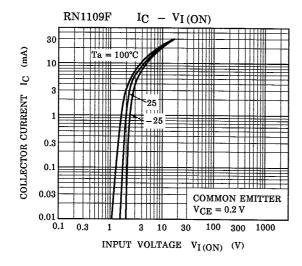
2

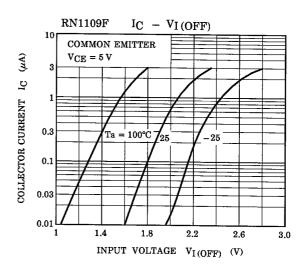


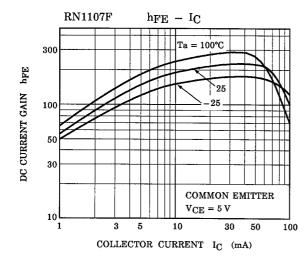


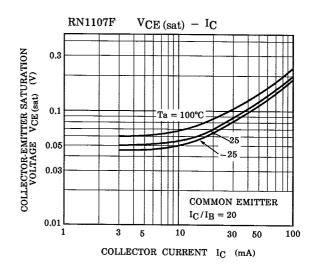


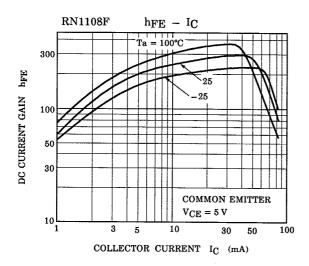


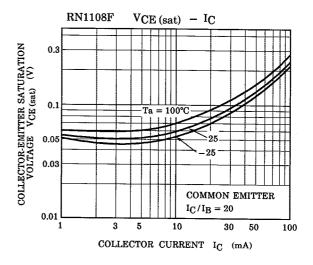


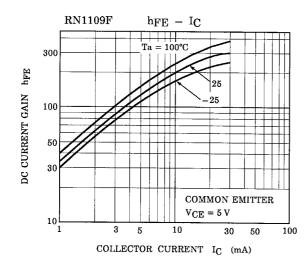


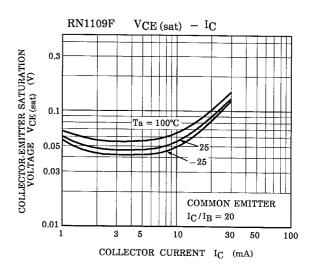












Type Name	Marking
RN1107F	Type Name
RN1108F	Type Name
RN1109F	Type Name

2001-06-07

5

RESTRICTIONS ON PRODUCT USE

000707EAA

- TOSHIBA is continually working to improve the quality and reliability of its products. Nevertheless, semiconductor devices in general can malfunction or fail due to their inherent electrical sensitivity and vulnerability to physical stress. It is the responsibility of the buyer, when utilizing TOSHIBA products, to comply with the standards of safety in making a safe design for the entire system, and to avoid situations in which a malfunction or failure of such TOSHIBA products could cause loss of human life, bodily injury or damage to property.
 In developing your designs, please ensure that TOSHIBA products are used within specified operating ranges as set forth in the most recent TOSHIBA products specifications. Also, please keep in mind the precautions and conditions set forth in the "Handling Guide for Semiconductor Devices," or "TOSHIBA Semiconductor Reliability Handbook" etc..
- The TOSHIBA products listed in this document are intended for usage in general electronics applications (computer, personal equipment, office equipment, measuring equipment, industrial robotics, domestic appliances, etc.). These TOSHIBA products are neither intended nor warranted for usage in equipment that requires extraordinarily high quality and/or reliability or a malfunction or failure of which may cause loss of human life or bodily injury ("Unintended Usage"). Unintended Usage include atomic energy control instruments, airplane or spaceship instruments, transportation instruments, traffic signal instruments, combustion control instruments, medical instruments, all types of safety devices, etc.. Unintended Usage of TOSHIBA products listed in this document shall be made at the customer's own risk.
- The information contained herein is presented only as a guide for the applications of our products. No
 responsibility is assumed by TOSHIBA CORPORATION for any infringements of intellectual property or other
 rights of the third parties which may result from its use. No license is granted by implication or otherwise under
 any intellectual property or other rights of TOSHIBA CORPORATION or others.
- The information contained herein is subject to change without notice.